



WIDE-CORRUGATION FARM GRAIN BINS





rock Grain Systems has a world-wide reputation for providing reliable on-farm storage that allows farmers to market their grain when they are ready. That's because BROCK® Bins provide dependable, secure storage season after season. Backed by years of design engineering experience and resourceful manufacturing, Brock has led the way with practical innovations such as sidewalls with 4-inch (102-mm) wide corrugations for added strength, easy-open access doors that require no tools, and 44-inch (1118-mm) wide sidewall sheets which result in fewer seams and faster construction. That's why farmers all over the world turn to Brock for grain storage LEADERSHIP THROUGH INNOVATION® for the 21st Century.

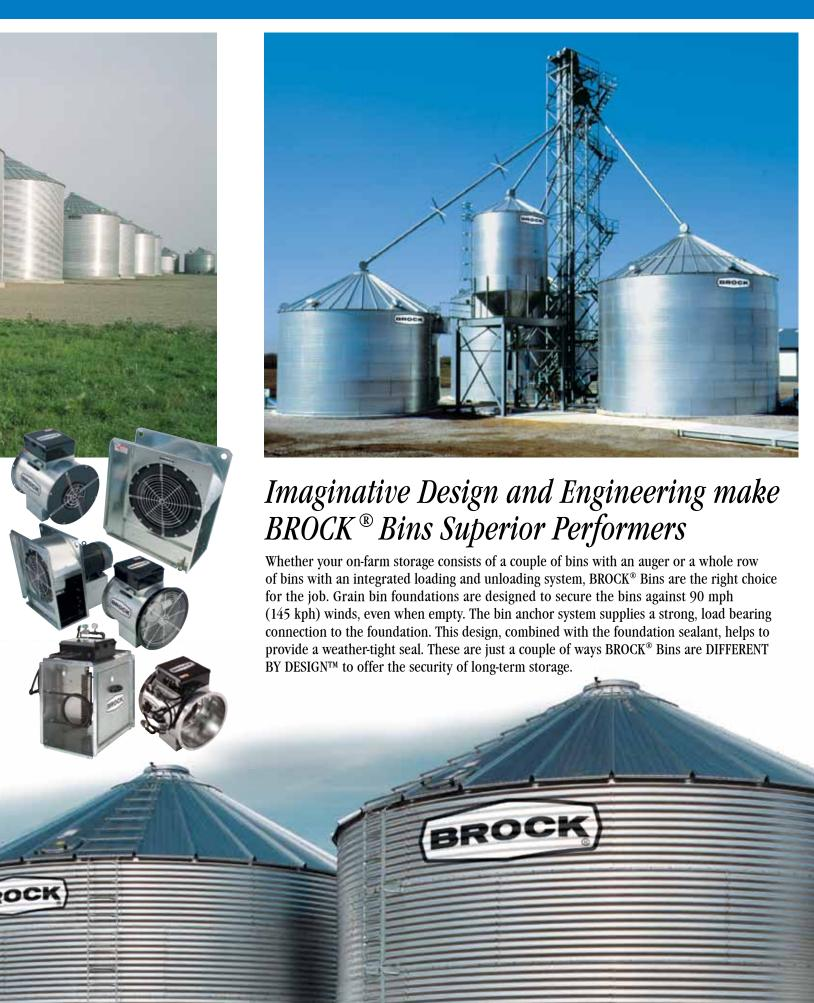
No matter how sophisticated your grain system becomes in the future, the core of that system will always be the bin. Selecting the right size bin with the capacity you need is easy with Brock's large selection of diameters and eave heights. With a complete line of flatbottom storage bins as well as hopper-bottom holding bins for both farm and commercial markets, Brock now offers single bin capacities ranging from a modest 750 bushels (25 M^3) to one of the world's largest with nearly 1.34 million bushels (44,500 M³).





Industry-leading bin accessories like Brock's LATCH-LOCK® Walk-Through Bin Door make grain storage manageable with the least amount of hassle. The one-piece outer door opens wide to fasten securely against the side of the bin. The four interlocking inner panels open in sequence from top to bottom with a simple lift of the patented latches. No tools required.

BROCK's field-proven
GUARDIAN® Series fans and
heaters are designed for maximum efficiency for in-bin drying
and aeration. Your local Brock
dealer can fit your grain bin with
the properly sized fans and
heaters to provide the
right grain conditioning
for your climate
conditions. It is an
investment that pays
off now and for grain
storage cycles to come.




$D E S I G N^{n}$



Every roof is supplied with a large manhole that is "obround" for easy entry and exit. Its cover has heavy hinges and a strong, rotating latch.



Giant 40-inch (1016-mm) fill hole features a rigid 24-inch (610-mm) diameter center ring to accommodate most auxiliary equipment.



"High-rise" roof rib is a full 3 inches (76 mm) tall and utilizes Brock's strength-giving 2-step rib design. Brock's innovative **Eave Tension Straps** offer the highest farm bin peak load capacities available, up to 8,000 pounds (3,600 kg) with a ground snow load rating of 30 pounds per square foot (146 kg per square meter).



Gravity roof ventilators provide free air movement into the bin. Factory die-cut opening and flange assure a weather-tight seal. Mushroom style (round) roof vents are also available.



High strength Grade #8.2 bin seal bolts are used in all BROCK[®] wide-corrugation grain bins. Choose either the JS-500[™] rust-resistant coating or rust-proof polypropylene-encapsulated bin assembly bolts.

JS-500 is not owned or licensed by CTB and is the sole property of its respective owner.



Optional sidewall ladders (shown) and BROCK SHUR-STEP® Bin Stairs, as well as safety cages and rest platforms conform to OSHA standards and are fabricated from galvanized steel to assure long-lasting service. Mounting brackets provide ample clearance from the bin wall.



Strong sidewall sheets feature 4-inch (102-mm) corrugations. In addition, each BROCK® Sidewall Sheet is 44 inches (1118-mm) wide which reduces erection costs because the bin goes up faster.


Revolutionary Bin Floor

The revolutionary design of Brock's unique TRI-CORR® Bin Aeration Flooring System gives it remarkable strength. Plus, it includes the best features of Brock's popular aeration floors to provide ample, even air distribution and to allow easy bin clean-out.


The innovative Brock TRI-CORR Floor System can be used in bins ranging in diameters from 12 to 90 feet (3.7 to 27.4 m) and with eave heights up to 100 feet (30.5 m). Brock named the floor TRI-CORR because of its distinctive triangle-shaped center leg and its strength-providing corrugations on the floor's surface and legs for added stability and long life. It's just another way Brock is DIFFERENT BY DESIGN.™

Plus Advanced Floor Support

- ◆ The unique Brock PARTHENON® Floor Support System offers a superior load-bearing capacity complementing the strength of the TRI-CORR® Aeration Flooring.
- PARTHENON Supports use a simple-to-install non-staggered arrangement and easily lock together to eliminate movement.
- ◆ Brock PARTHENON Supports provide choice of 13¾or 18½-inch (349- or 470-mm) floor heights for grain drying and aeration. The low PARTHENON Support has a 12⅓-inch (308-mm) floor clearance to allow for 10-inch (254-mm) diameter unloading systems.
- ◆ The patented combination of Brock TRI-CORR Floor Systems installed with PARTHENON Supports carries a five-year warranty. TRI-CORR or PARTHENON components installed separately carry a one-year warranty.



An Innovative Bin Unloading System



Brock's HARVEST-TIME® Bin Unloading

System is a "two for one" system. This means that you get an under floor tube and flight or u-trough conveyor combined with a floor sweep – all economically driven by a single electric motor. You can:

- Purchase the HARVEST-TIME Unloader and Power Sweep combination and get a smoothworking system that can be operated from outside the bin.
- Buy only the HARVEST-TIME Unloader and use it with a center pivot to connect to an already



			Capacity	With Drying or Aeration Floor							
	Model	High F	loor	Low Floor Maximum Ca					Fill Height		
Diameter	Number	Bushels	M ³	Bushels	M ³	Bushels	M ³	Feet/Inches	Meters	Feet/Inches	Meters
15 Ft. (4.6 M)	74-1515F	2160	72	2217	72	2388	79	14'-8"	4.47	18'-11"	5.77
	74-1518F 74-1811F	2705 2382	90 79	2763 2466	90 79	2932 2711	97 90	18'-4" 11'-0"	5.59 3.35	22'-7" 16'-2"	6.88 4.93
18 Ft.	74-1815F	3167	105	3250	105	3495	116	14'-8"	4.47	19'-10"	6.05
(5.5 M)	74-1818F	3951	131	4035	131	4280	142	18'-4"	5.59	23'-6"	7.16
	74-1822F	4737	157	4819	157	5064	168	22'-0"	6.71	27'-2"	8.28
	74-1826F	5521	183	5604	184	5849	194	25'-8"	7.82	30'-10"	9.40
	74-1829F 74-1833F	6305 7090	210 236	6388 7174	210 236	6633 7417	220 247	29'-4" 33'-0"	8.94 10.06	34'-6" 38'-2"	10.52 11.63
0.4	74-16331 74-2111F	3320	110	3435	110	3767	125	11'-0"	3.35	17'-0"	5.18
21 Ft.	74-2115F	4389	146	4502	146	4835	161	14'-8"	4.47	20'-8"	6.30
(6.4 M)	74-2118F	5456	181	5571	181	5903	196	18'-4"	5.59	24'-4"	7.42
	74-2122F	6525	217	6639	217	6971	232	22'-0"	6.71	28'-0"	8.53
	74-2126F 74-2129F	7593 8661	252 288	7707 8775	252	8040 9107	267 303	25'-8" 29'-4"	7.82 8.94	31'-8" 35'-4"	9.65 10.77
	74-2129F 74-2133F	9729	323	9844	288 323	10175	338	29 -4 33'-0"	10.06	39'-0"	10.77
0.4	74-2411F	4438	148	4587	148	5022	167	11'-0"	3.35	17'-10"	5.44
24 Ft.	74-2415F	5834	194	5982	194	6418	213	14'-8"	4.47	21'-6"	6.55
(7.3 M)	74-2418F	7230	240	7377	240	7813	260	18'-4"	5.59	25'-2"	7.67
	74-2422F	8625	287	8773	287	9208	306	22'-0"	6.71	28'-10"	8.79
	74-2426F 74-2429F	10020 11416	333 379	10169 11564	333 380	10603 12000	352 399	25'-8" 29'-4"	7.82 8.94	32'-6" 36'-2"	9.91 11.02
	74-24231 74-2433F	12811	426	12959	426	13395	445	33'-0"	10.06	39'-10"	12.14
27	74-2711F	5746	191	5933	191	6483	216	11'-0"	3.35	18'-9"	5.72
27 Ft.	74-2715F	7512	250	7699	250	8250	274	14'-8"	4.47	22'-5"	6.83
(8.2 M)	74-2718F	9278	308	9466	308	10017	333	18'-4"	5.59	26'-1"	7.95
	74-2722F 74-2726F	11045 12811	367 426	11232 12999	367 426	11783 13550	392 450	22'-0" 25'-8"	6.71 7.82	29'-9" 33'-5"	9.07 10.19
	74-2720F	14578	485	14765	485	15316	509	29'-4"	8.94	37'-1"	11.30
	74-2733F	16344	543	16532	543	17082	568	33'-0"	10.06	40'-9"	12.42
	74-2737F	18111	602	18299	602	18849	627	36'8"	11.18	44'-5"	13.54
30 Ft.	74-3015F	9431	313	9663	314	10343	344	14'-8"	4.47	23'-3"	7.09
(9.1 M)	74-3018F 74-3022F	11613 13794	386 459	11845 14026	386 459	12524 14706	416 489	18'-4" 22'-0"	5.59 6.71	26'-11" 30'-7"	8.20 9.32
(9.1 101)	74-3022F 74-3026F	15976	531	16208	531	16887	561	25'-8"	7.82	34'-3"	10.44
	74-3029F	18156	604	18388	604	19069	634	29'-4"	8.94	37'-11"	11.56
	74-3033F	20338	676	20570	676	21249	706	33'-0"	10.06	41'-7"	12.67
	74-3037F	22519	749	22751	749	23431	779	36'-8"	11.18	45'-3"	13.79
33 Ft.	74-3315F 74-3318F	11603 14243	386 473	11884 14524	386 474	12707 15347	422 510	14'-8" 18'-4"	4.47 5.59	24'-6" 28'-2"	7.47 8.59
(10.1 M)	74-3316F 74-3322F	16882	561	17164	561	17987	598	22'-0"	6.71	31'-10"	9.70
(10.1111)	74-3326F	19523	649	19803	649	20626	686	25'-8"	7.82	35'-6"	10.82
	74-3329F	22162	737	22443	737	23265	773	29'-4"	8.94	39'-2"	11.94
	74-3333F	24801	824	25082	825	25905	861	33'-0"	10.06	42'-10"	13.06
	74-3337F	27441	912	27722	912	28545	949	36'-8"	11.18	46'-6"	14.17
36 Ft.	74-3615F 74-3618F	14037 17179	467 571	14372 17514	467 571	15351 18493	510 615	14'-8" 18'-4"	4.47 5.59	25'-1" 28'-9"	7.65 8.76
(11.0 M)	74-3622F	20321	676	20655	676	21634	719	22'-0"	6.71	32'-5"	9.88
,	74-3626F	23463	780	23797	780	24777	824	25'-8"	7.82	36'-1"	11.00
	74-3629F	26603	884	26938	885	27918	928	29'-4"	8.94	39'-9"	12.12
	74-3633F	29746	989	30081	989	31060	1033	33'-0"	10.06	43'-5"	13.23
	74-3637F 74-4215F	32887 19726	1093 656	33222 20182	1094 656	34201 21514	1137 715	36'-8" 14'-8"	11.18 4.47	47'-1" 26'-9"	14.35 8.15
42 Ft.	74-4218F	24002	798	24458	798	25791	857	18'-4"	5.59	30'-5"	9.27
(12.8 M)	74-4222F	28279	940	28735	940	30068	1000	22'-0"	6.71	34'-1"	10.39
	74-4226F	32557	1082	33012	1083	34346	1142	25'-8"	7.82	37'-9"	11.51
	74-4229F	36833	1224	37289	1225	38623	1284	29'-4"	8.94	41'-5"	12.62
	74-4233F 74-4237F	41110 45388	1367 1509	41566 45843	1367 1509	42899 47176	1426 1568	33'-0" 36'-8"	10.06 11.18	45'-1" 48'-9"	13.74 14.86
40	74-42371 74-4815F	26573	883	27167	884	28909	961	14'-8"	4.47	28'-9"	8.76
48 Ft.	74-4818F	32159	1069	32754	1069	34496	1147	18'-4"	5.59	32'-5"	9.88
(14.6 M)	74-4822F	37747	1255	38342	1255	40083	1333	22'-0"	6.71	36'-1"	11.00
	74-4826F	43333	1441	43929	1441	45670	1518	25'-8"	7.82	39'-9"	12.12
	74-4829F 74-4833F	48921 54507	1626 1812	49515 55102	1627 1813	51257 56844	1704 1890	29'-4" 33'-0"	8.94 10.06	43'-5" 47'-1"	13.23 14.35
	74-4633F 74-4837F	60094	1998	60690	1998	62431	2075	36'-8"	11.18	50'-9"	15.47
		30301		55555	.000	U_ 101	_0,0	00 0		00 0	

*Maximum Capacity for a bin allows for grain to be at the normal (28-degree) angle of repose, starting one inch (25 mm) below the eave. The grain capacities listed are based on ASAE Standard: ASAE S413, with a compaction factor of 6%. Standard farm bin roof peak capacity for Brock's 3-panel roof is up to 5,000 pounds (2,300 kg) or up to 8,000 pounds (3,600 kg) for Brock's 4-panel roof, depending on bin diameter. Ratings are based on ground snow loads of 30 pounds per square foot (146 kg per square meter). In the pursuit of LEADERSHIP THROUGH INNOVATION®, we reserve the right to change specifications without prior notice.

Because you will customize your grain storage system to your unique needs, not all potentially dangerous or harmful situations can be identified by Brock Grain Systems at the time the bin components and accessories are manufactured. Therefore, it is essential that you think safety first and pay close attention to all possible hazards within your storage systems.



Brock Grain Systems Chore-Time Brock International

Divisions of CTB, Inc.

Milford, IN • Kansas City, MO • Frankfort, IN Phone: 574.658.4191 or +1.574.658.9323 (International) Internet: www.brockgrain.com or www. ctbworld.com E-mail: brock@brockgrain.com